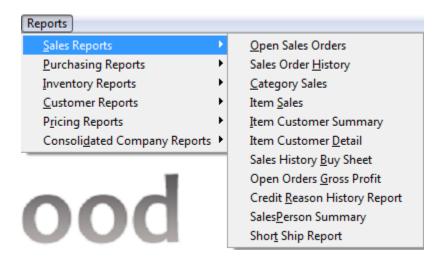
Sales Reports



Once you have selected all your options for the report you will need to select one of the following buttons to run the report.



Print: Print the report. If preview is checked print the report to the screen.

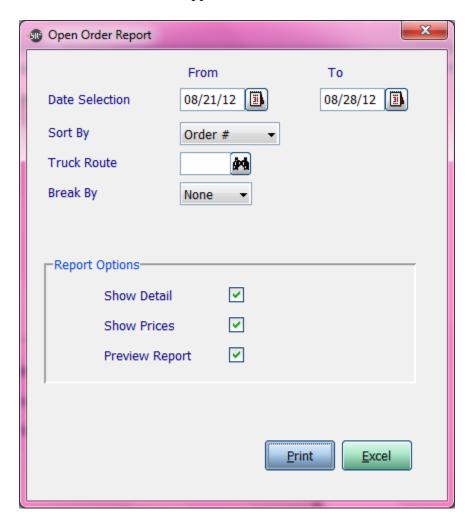
Email: Email this report to email addresses of your choice

Excel: Send the report to excel so you can then modify or add to it.

PLEASE NOTE: Not all options are available on every report

Open Sales Order Report

Before the End of Day Invoice Register is printed, the user should print out the open order report to be sure that all the orders have been shipped and invoiced.



Date Selection: Dates you want for open orders

Sort By: Specify the sort order of the report. Choose from Order #, Customer, Route/Stop or Ship Date

Truck Route: Leave blank for all routes, enter in the route, or choose the guery to search for a route

Break By: Choose from Page (will break the page based on the Sort By option), Line (will add double spacing based on the Sort By option), None (No page breaks)

Show Detail: Check this box if you would like the report to display the item number, the description of the item, quantity ordered, and Unit of Measure.

Show Prices: Check this box if you would like the report to print prices

Preview Report: Check this box if you would like this report to display on the screen

Example of: Sort by Order #, All Routes, Show Detail, Break None, Show Prices

OPENORDER	SR2SOFTWARE, INC.	08/28/12
1-800-214-5045	Open Order Report	Page: 1

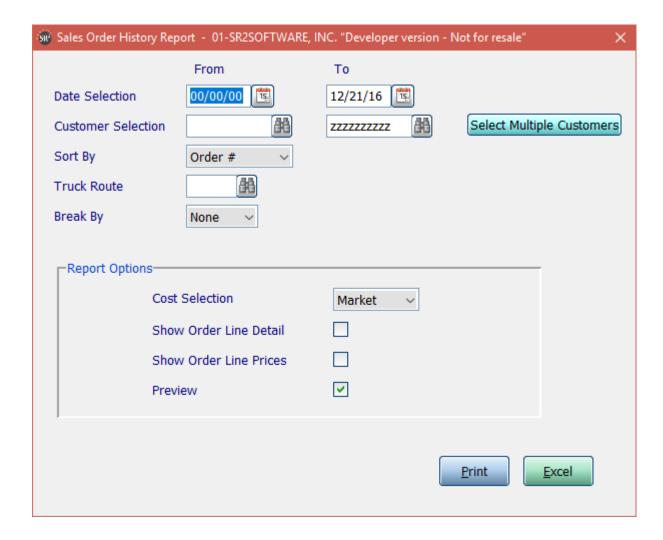
Order # Ship	Dt Cust #	Customer Name	Rte/Stop	Status	
5033 08/2	1/12 A4160	AJ'S RESTAURANT	06 /070	Entered	
Item # 20650	Description EXCEL BONELESS R		Quantity Ord 1.00	U/M CS	Price 6.08
5038 08/2	2/12 A4160	AJ'S RESTAURANT	06 /070	Entered	
Item # 20293 20800	Description EXCEL BEEF SHORT SMITH BONELESS R			U/M CS CS	Price 3.03 5.85
5039 08/2	1/12 S3620	3 STEEPLE STREET	08 /020	Invoiced	
CASHEWS	Description CASHEWS UNSALTED FUEL SURCHARGE		Quantity Ord 10.00 1.00	CS	Price 11.69 0.50

Example of: Sort by Order #, All Routes, No Detail, Break None, No Prices

OPENORDER 1-800-214-5045		SR2SOFTWARE, INC. Open Order Report		08/28/12 Page: 1
Order # Ship Dt	Cust #	Customer Name	Rte/Stop	Status
5033 08/21/12 5038 08/22/12 5039 08/21/12 5043 08/21/12 5044 08/21/12 5046 08/21/12 5049 08/21/12 5054 08/24/12 5056 08/24/12 5057 08/28/12	A4160 A4160 S3620 A2000 A2000 A2000 A1000 T5600 A2000 A4160	AJ'S RESTAURANT AJ'S RESTAURANT 3 STEEPLE STREET ALMAC'S DINER-A2000 ALMAC'S DINER-A2000 ALMAC'S DINER-A2000 A-1 PIZZA (N)-A1000 56 TROOP COMMAND ALMAC'S DINER-A2000 AJ'S RESTAURANT	06 /070 06 /070 08 /020 02 /100 02 /100 02 /100 01 /290 00 /000 02 /100 06 /070	Entered Entered Invoiced Invoiced Invoiced Invoiced Shipped Entered Pick Entered

Status: Entered=Order Entered; **Pick**=Printed Pick Ticket; **Shipped**=Order Entered, Pick Ticket Printed, Invoice Button was clicked on, No Invoice Printed; Invoiced= Order Entered, Pick Ticket Printed, Invoice button was clicked on and Invoice printed.

Sales Order History Report



Date Selection: Dates you want for open orders

Customer Selection: Enter in a Customer, a Range of Customers, or All Customers.

Sort By: Specify the sort order of the report. Choose from Order #, Customer or Ship Date

Truck Route: Leave blank for all routes, enter in the route, or choose the query to search for a route

Break By: Choose from Page (will break the page based on the Sort By option), Line (will add double spacing based on the Sort By option), None (No page breaks)

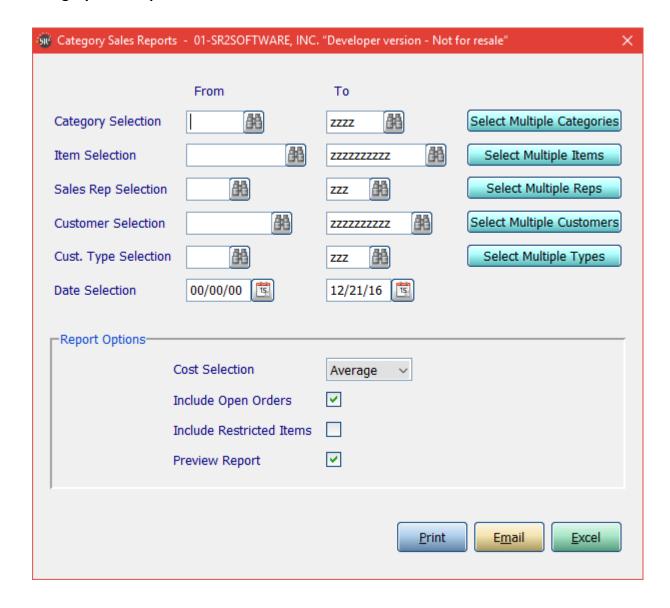
Cost Selection: Specify what cost you want to use for calculations. Choose Last, Average or Market

Show Order Line Detail: Check this box if you would like the report to display the item number, the description of the item, quantity ordered, and Unit of Measure.

Show Order Line Prices: Check this box if you would like the report to print prices

ORDERHISTE L-800-214-			SSOFTWARE, INC. r History Report			12/21/16 Page:
Order #	Ship Dt Cust #	Custoner Name	Invoice Amount	Invoice Cost	\$ per BU	Total Inv BU's
6024	11/29/16 C1030	ONASIS PIZZA-C1030	2,145.80	1,101.60	2.6500	394
	Description		Quantity Ord U/M			
04179	PORK SHANKS 6-	-7Z	2.00 BX			
01002	SIRLION STRIP	WHOLE	2.00 BX			
01174	TENDER SR OFF	80Z	2.00 CS			
01360	Ground Beef		2.00 CS			
02195	LAMB SHANK		2.00 BX			
6031	12/07/16 A8880	AQUIDNECK MEAT MARKET-A8880	29.20	22.50	1.3400	5
Item #	Description		Quantity Ord U/M			
04179	PORK SHANKS 6-	-72	2.00 EA			
6034	12/12/16 G1320	CAMP GROSVENOR-G1320	6,586.48	3,943.48	2.0800	1,273
Item #	Description		Quantity Ord U/M			
04179	PORK SHANKS 6-	-7Z	2.00 BX			
04179		-7Z	2.00 EA			
01002	SIRLION STRIP	WHOLE	2.00 BX			
01002	SIRLION STRIP	WHOLE	2.00 EA			
01174	TENDER SR OFF	802	2.00 CS			
01174	TENDER SR OFF	8oz	2.00 EA			
01360	Ground Beef		2.00 CS			
	Ground Beef		2.00 EA			
02195	LAMB SHANK		2.00 BX			
02195	LAMB SHANK		2.00 EA			
05517	WILLIAM ITEM		2.00 BX			
05517	WILLIAM ITEM		30.00 LB			

Category Sales Report



Category Selection: Enter in a Category, a Range of Categories, or All Categories.

Item Selection: Enter in an Item, a Range of Items, or All Items.

Sales Rep Selection: Enter in a Sales Rep, a Range of Sales Reps, or All Sales Reps.

Customer Selection: Enter in a Customer, a Range of Customers, or All Customers.

Cust. Type Selection: Enter in a Customer Type, a Range of Customer Types, or All Customer Types.

If you click the buttons that go along with the above options it will allow you to choose non consecutive choices.

Date Selection: Enter in a Date or a Range of Dates as shown above.

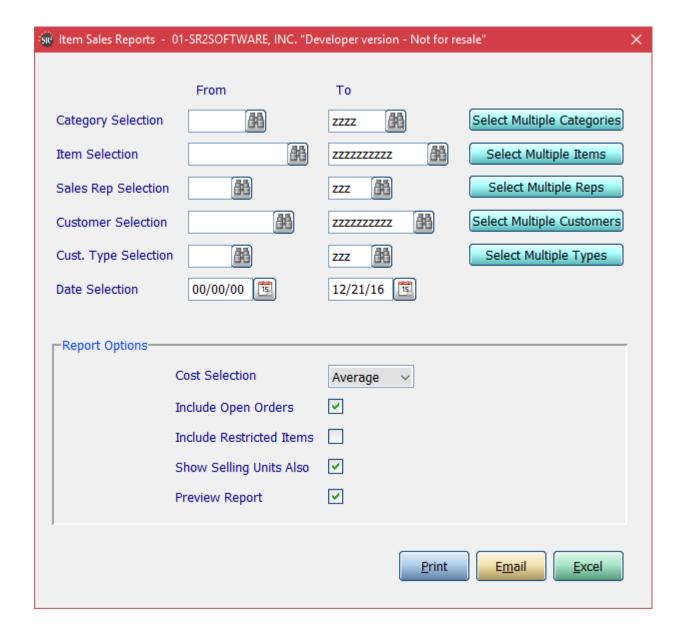
Cost Selection: What price do you want displayed in the cost column. Choices are: Average, Market, or Last.

Include Open Orders: Check this box if you would like to include open orders.

Include Restricted Items: Check this box if you would like to include restricted items in the report and totals.

tSa:	lesRpt -214-5045	SR2SOFTWARE, Category Sales	INC. Report			/07/12 ge: 1
	For Dates.: 00/00/0					
	Category: - zzzz					
	Items: - zzzz					
	Sales Rep.: - zzz					
	Customer: - zzzz					
at	Category Name		Qty BU's	\$ Sales	GP \$	GP %
.0	Frozen Seafood Prodouts	;	1,141.00	5,609.31	1,291.10	23.02
	H/G Frozen		80.00	284 00	65.60	23.10
	Freshened Fillets/Loins	;	30.00		75.85	22.97
	Fresh Seafood			6,884.10		
	Frozen Shrimp		146.50	1,321.53	304.04	23.01
0	Frozen Beef Products		164.00	807.50 174,024.69 1,033.56	280.70	34.76
5	FRESH BEEF	1	17,740.90	174,024.69	41,545.30	23.87
	Frozen Poultry Products	i	172.00	1,033.56	313.76	30.36
5	Fresh Poultry Frozen Pork		1,575.54	4,042.77	7,606.95-	188.16-
0			249.30	1,328.53	571.43	43.01
1	Frozen Lamb & Veal		20.00	164.60	135.90	82.56
.5	Fresh Pork		94.24	440.52	440.52	100.00
	Cheese			845.19		
	Frozen			920.38		
	Dairy		91.00	109.29	24.80	
5	Vegetables		51.00	1,781.81	444.22	24.93
	Dry Goods			1,988.84	583.21	
	Spices		18.00	341.10	341.10	100.00
5	Paper		213.00	5,892.47	1,856.16	31.50
0	Deli		297.00	1,352.51	461.21	34.10
99	MISCELLANOUS		5.00	10.00	10.00	100.00
	CHARITY DONATIONS			161.14-		
ISC	DISCOUNT FOR OVER \$300	of 5%			22.12-	
	CREDIT REVERSAL			623.00-	623.00-	100.00
PL	REPLACEMENT ITEM		2.00	0.00	0.00	0.00
* R	eport Totals **	2	23,027.59	208,706.59	42,309.55	20.27

Item Sales Report



Category Selection: Enter in a Category, a Range of Categories, or All Categories as shown above.

Item Selection: Enter in an Item, a Range of Items, or All Items as shown above.

Sales Rep Selection: Enter in a Sales Rep, a Range of Sales Reps, or All Sales Reps as shown above.

Customer Selection: Enter in a Customer, a Range of Customers, or All Customer as shown above.

Cust. Type Selection: Enter in a Customer Type, a Range of Customer Types, or All Customer Types.

If you click the buttons that go along with the above options it will allow you to choose non consecutive choices.

Date Selection: Enter in a Date or a Range of Dates as shown above.

Cost Selection: What price do you want displayed in the cost column. Choices are: Average, Market, or Last.

Include Open Orders: Check this box if you would like to include open orders.

Include Restricted Items: Check this box if you would like to include restricted items in the report and totals **Show Selling Units Also:** Check this box if you want the selling units to show on the report.

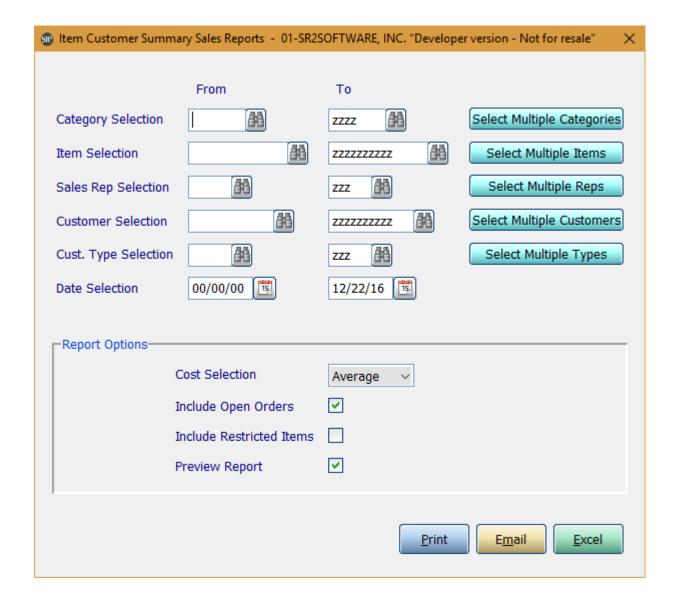
Preview Report: Check this box if you would like this report to display on the screen

ItemSales 1-800-214-	Rpt S -5045 I	R2SOFTWARE, INC. tem Sales Report		12/21/1 Page:		
	For Dates:: 11/27/16 - Category.: - zzzz Items: - zzzzzzzz Sales Rep.: - zzz Customer.: - zzzzzzzz Cust. Type: - zzz	zz				
Item	Item Description		Qty BU's	\$ Sales	GP \$	GP %
01535 02195 04179 05517 10000 10007 10015 10025 20800 30739 75000 75001 75114	SIRLION STRIP WHOLE TENDER SR OFF 80z Ground Beef BRISKET WHOLE RED COR LAMB SHANK PORK SHANKS 6-7Z William Beef WICKS CRAB CAKES MD S H/G POLLOCK O/R TUNA STEAK 4 OZ IQF LOBSTER MEAT BKN CAPT SMITH BONELESS RIBEYE * TYSON FROZ JUMBO WI ICEBURG LETTUCE 24CT GREENLEAF LETTUCE RQ * WHOLESALE LETTUCE swift choice	NED TYLE 108X	1,415.03 Li 644.00 Li 4.00 Cs 144.00 Li 20.00-Li 5.00 Cs 225.18 Li 2.00 Cs 1.00 Cs 1.00 Cs	4,802.40 43,278.25 14.25 19,029.94 8,370.72 4,788.24 574.00 313.92 129.80- 154.61 1,526.72 170.66 46.66 50.13 62.16	3,312.00 43,278.25 6.75 19,029.94 2,003.09 4,788.24 138.00 109.44 31.20- 47.11 367.04 42.66 10.73 11.53	68.97 100.00 47.37 100.00 23.93 100.00 24.04 34.86 24.04 30.47 24.04 25.00 23.00 23.00
** Report	Totals **		8,935.56	83,909.12	71,994.16	85.80

Example showing selling units

ItemSale 1-800-21	•	SR2SOFTWARE, INC. Item Sales Report				12/21/16 Page: 1
	For Dates:: 11/27/16 - 12/21/16 Category.: - zzzz Itens: - zzzzzzzzzz Sales Rep.: - zzz Customer.: - zzzzzzzzzz Cust. Type: - zzz					
Item	Item Description	Qty su's	Qty BU's	\$ Sales	GP \$	GP %
01002	SIRLION STRIP WHOLE	15.75 BX	189.83 LB	772.26	1,154.51-	149.50-
01174	TENDER SR OFF 802	18.33 CS	331.20 LB	4,802.40	3,312.00	68.97
01360	Ground Beef	16.75 CS	1,863.25 LB	43,278.25	43,278.25	100.00
01535	BRISKET WHOLE RED CORNED	3.00 BX	3.00 CS	14.25	6.75	47.37
02195	LAMB SHANK	16.75 BX	4,045.07 LB	19,029.94	19,029.94	100.00
04179	PORK SHANKS 6-7Z	22.90 BX	1,415.03 LB	8,370.72	2,003.09	23.93
05517	William Beef	211.00 BX	644.00 LB	4,788.24	4,788.24	100.00
10000	WICKS CRAB CAKES MD STYLE 108X	4.00 CS	4.00 CS	574.00	138.00	24.04
10007	H/G POLLOCK O/R	2.00 CS	144.00 LB	313.92	109.44	34.86
10015	TUNA STEAK 4 OZ IQF	2.00-CS	20.00-LB	129.80	31.20-	24.04
10025	LOBSTER MEAT BKN CAPT DAN	5.00 CS	5.00 CS	154.61	47.11	30.47
20800	SMITH BONELESS RIBEYE	3.00 CS	225.18 LB	1,526.72	367.04	24.04
30739	* TYSON FROZ JUMBO WINGS	2.00 CS	2.00 CS	170.66	42.66	25.00
75000	ICEBURG LETTUCE 24CT	1.00 CS	1.00 CS	46.66	10.73	23.00
75001	GREENLEAF LETTUCE RQ	1.00 CS	1.00 CS	50.13	11.53	23.00
75114	* WHOLESALE LETTUCE	2.00 CS	2.00 CS	62.16	14.30	23.01
96880	swift choice	2.00 BX	80.00 LB	84.00	20.80	24.76
** Repo	rt Totals **	324.48	8,935.56	83,909.12	71,994.16	85.80

Item Customer Summary



Category Selection: Enter in a Category, a Range of Categories, or All Categories as shown above.

Item Selection: Enter in an Item, a Range of Items, or All Items as shown above.

Sales Rep Selection: Enter in a Sales Rep, a Range of Sales Reps, or All Sales Reps as shown above.

Customer Selection: Enter in a Customer, a Range of Customers, or All Customer as shown above.

Cust. Type Selection: Enter in a Customer Type, a Range of Customer Types, or All Customer Types.

If you click the buttons that go along with the above options it will allow you to choose non consecutive choices.

Date Selection: Enter in a Date or a Range of Dates as shown above.

Cost Selection: What price do you want displayed in the cost column. Choices are: Average, Market, or Last.

Include Open Orders: Check this box if you would like to include open orders.

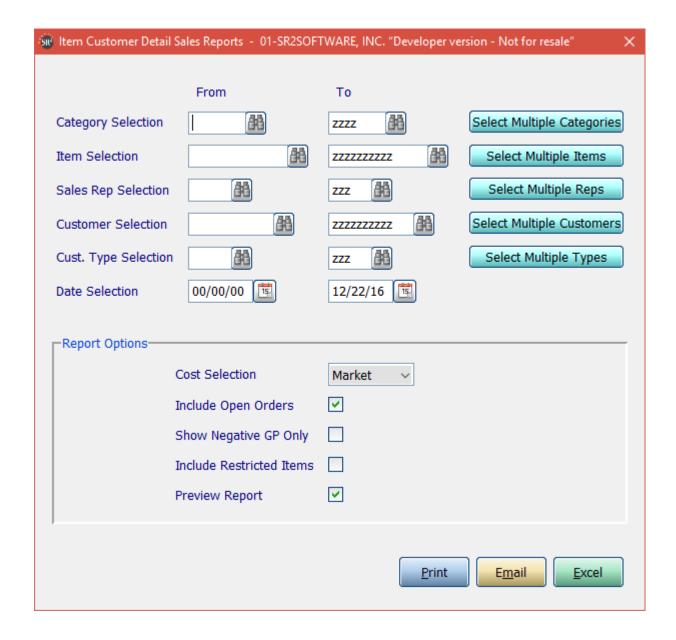
Include Restricted Items: Check this box if you would like to include restricted items in the report and totals.

Preview Report: Check this box if you would like this report to display on the screen

This report displays the items sold for a range of dates for Average Cost. The \$ Sales Column is a calculation of the Buying Units X Price. The report lists the Gross Profit in \$ and Gross Profit in %.

ICSSalesRpt	SR2SOFTWARE, INC.			
1-800-214-5045	Item Customer Summary Sales Report			
For Dates.: 11/27/16 - 12/22/16 Category: - zzzz Items: - zzzzzzzzzz Sales Rep.: - zzz Customer: - zzzzzzzzz Cust. Type: - zzz				
Cust Customer Name	Qty SU's Qty BU's	s \$ Sales GP \$	GP %	
A8880 AQUIDNECK MEAT MARKET-A8880 B8210 BIG CHEESE PUB-B8210 C1030 ONASIS PIZZA-C1030 G1320 CAMP GROSVENOR-G1320 J1020 JERRY'S SUPERMARKET (WW)-J1020 K5100 KINCSTON PIZZA/W.WK5100 L4210 LEO'S PIZZA/THE POINT S1900 SPOUTING ROCK BEACH A/C *Total LAMB SHANK*	2.06 BX 157.20	LB 727.74 727.7	4 100.00	
	7.13 BX 1,227.20	LB 5,671.14 5,671.1	4 100.00	
	2.31 BX 870.60	LB 4,004.37 4,004.3	7 100.00	
	1.00 BX 74.00	LB 341.88 341.8	8 100.00	
	2.13 BX 857.20	LB 4,287.84 4,287.8	4 100.00	
	0.13 BX 10.99	LB 52.53 52.5	3 100.00	
Ttem: 04179	3.00 BX 80.00	LB 467.20 107.2	0 22.95	
	8.00 BX 220.00	LB 1,284.80 294.8	0 22.95	
	2.50 BX 68.30	LB 398.87 91.5	2 22.94	
	1.00 BX 28.00	LB 163.52 37.5	2 22.95	

Item Customer Detail



Category Selection: Enter in a Category, a Range of Categories, or All Categories as shown above.

Item Selection: Enter in an Item, a Range of Items, or All Items as shown above.

Sales Rep Selection: Enter in a Sales Rep, a Range of Sales Reps, or All Sales Reps as shown above.

Customer Selection: Enter in a Customer, a Range of Customers, or All Customer as shown above.

Cust. Type Selection: Enter in a Customer Type, a Range of Customer Types, or All Customer Types.

If you click the buttons that go along with the above options it will allow you to choose non consecutive choices.

Date Selection: Enter in a Date or a Range of Dates as shown above.

Cost Selection: What price do you want displayed in the cost column. Choices are: Average, Market, or Last.

Include Open Orders: Check this box if you would like to include open orders.

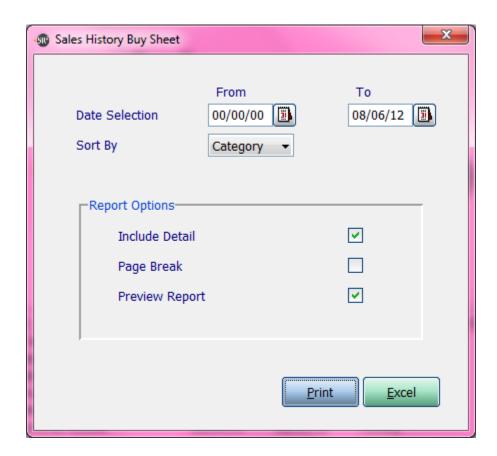
Show Negative GP Only: Only show items that have a negative gross profit percentage.

Include Restricted Items: Check this box if you would like to include restricted items in the report and totals.

Preview Report: Check this box if you would like this report to display on the screen

ICDSales 1-800-21		Item Cu	SR2SOFTWARE stomer Detail	, INC. led Sales Report			12/2 Page	2/16 : 3	
	For Dates.: 11/27/16 - 12/22/16 Category: - zzzz Items: - zzzzzzzzzz Sales Rep.: - zzz Customer: - zzzzzzzzz Cust. Type: - zzz								
Cust	Customer Name	Invoice #	Ship Date	Qty SU's	Qty BU's	Price	\$ Sales	GP \$	GP %
Item: 05	517 - William Beef								
A2500	AVENUE GRILLE-A2500	6039	12/21/16	30.00 LB	30.00 LB	7.14	214.20	64.20	29.97
B8210	BIG CHEESE PUB-B8210	6035	12/21/16	2.00 BX	80.00 LB	7.46	596.80	196.80	32.98
B8210	BIG CHEESE PUB-B8210	6035	12/21/16	30.00 LB	30.00 LB	7.46	223.80	73.80	32.98
C1030	ONASIS PIZZA-C1030	6036	12/21/16	2.00 BX	80.00 LB	7.46	596.80	196.80	32.98
C1030	ONASIS PIZZA-C1030	6036	12/21/16	30.00 LB	30.00 LB	7.46	223.80	73.80	32.98
C1030	ONASIS PIZZA-C1030	6038	12/21/16	3.00 BX	120.00 LB	7.46	895.20	295.20	32.98
C9830	CENTRAL CAFE-C9830	6029	12/21/16	30.00 LB	30.00 LB	7.46	223.80	73.80	32.98
G1320	CAMP GROSVENOR-G1320	6034	12/12/16	2.00 BX	84.00 LB	7.46	626.64	206.64	32.98
G1320	CAMP GROSVENOR-G1320	6034	12/12/16	30.00 LB	30.00 LB	7.46	223.80	73.80	32.98
G1320	CAMP GROSVENOR-G1320	6045	12/22/16	30.00 LB	31.00 LB	4.00	124.00	124.00	100.00
J6900	JACK & JOSIES-J6900	6030	12/21/16	2.00 BX	80.00 LB	7.46	596.80	196.80	32.98
K5100	KINGSTON PIZZA/W.WK5100	6037	12/21/16	20.00 LB	20.00 LB	7.14	142.80	42.80	29.97
L4210	LEO'S PIZZA/THE POINT	6033	12/21/16	30.00 LB	30.00 LB	7.46	223.80	73.80	32.98
S1900	SPOUTING ROCK BEACH A/C	6044	12/22/16	2.00 BX	80.00 LB	2.50	200.00	200.00	100.00
** Tota	l William Beef **			243.00 BX	755.00 LB		5,112.24	1,892.24	37.01
Item: 10	000 - WICKS CRAB CAKES MD STYLE	108X							
M7201	Melissa's Hot Rod Cafe II	6041	12/21/16	2.00 CS	2.00 CS	143.50	287.00	69.00	24.04
M7201	Melissa's Hot Rod Cafe II	6042	12/19/16	2.00 CS	2.00 CS	143.50	287.00	69.00	24.04
** Tota	l WICKS CRAB CAKES MD STYLE 108X	**		4.00 CS	4.00 CS		574.00	138.00	24.04

Sales History Buy Sheet



Date Selection: Dates you want for open orders

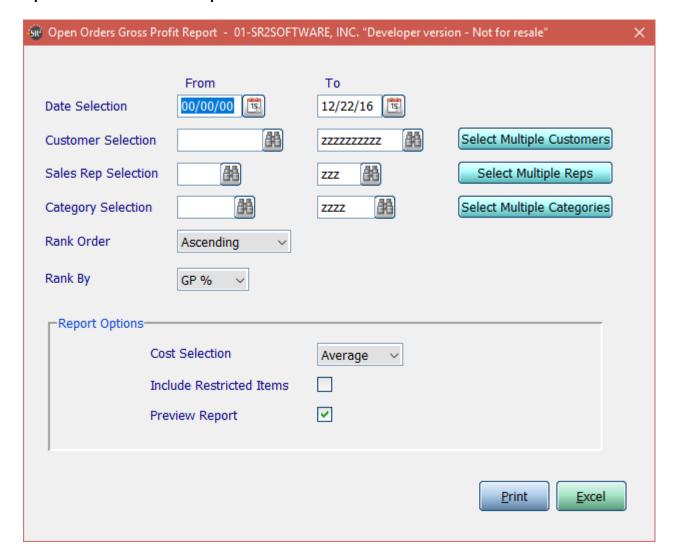
Sort By: Specify the sort order of the report. Choose from Category, Vendor or Item

Include Detail: Check this box if you would like the report to display the item number, the description of the item, quantity ordered, and Unit of Measure.

Page Break: Break the page on the Sort by chosen

HBUYSHEET -800-214-	5045 Sales Histo	SR2S ory Buy Sheet	OFTWARE, INC - For Dates	00/00/00 To	08/06/12			/07/12 ge: 1
Item	Description	Manuf #	Sell Units	Alt Units	2nd Alt	On Hand	Qty Needed	Last Cost
ategory:	10 - Frozen Seafood Prodcuts							
10001	POLLOCK CHOICE BONED FLTS		1 CS	0 CS		0.00		3.97
A9200	AMERICA'S CUP CAFE-A9200	12/05/11	1					
10007	H/G POLLOCK O/R		3 BX	0 BX		0.00		1.42
A7930 A9200	AUNT CARRIES-A7930 AMERICA'S CUP CAFE-A9200	12/05/11 12/05/11	2 1					
10015	TUNA STEAK 4 OZ IQF		19 CS	0 CS		169.00		4.83
	CAPT JACK SEAFOOD-C6000 CHASE DELI & PIZZA PLUS-C5800 OCEAN PRIDE WATERPLACE RESTAURANT ALOHA PIZZA-A4010 BELLE'S CAPE-B6000 AMANDA'S PANTRY	10/03/11 10/05/11 10/05/11 10/05/11 10/19/11 10/19/11 12/05/11	7 1 2 1 2					
10105	SCALLOPS 80/120 DRY BAYS		2 CS	0 PC		0.00		3.46
S0800	SONOMA GRILL	11/29/11	2					
10106	SCALLOPS 60/80 BAYS IQF		20 CS	0 PC		0.00		3.88
A7930	AUNT CARRIES-A7930	12/05/11	20					

Open Orders Gross Profit Report



Date Selection: Enter in a Date or a Range of Dates as shown above.

Customer Selection: Enter in a Customer, a Range of Customers, or All Customer as shown above.

Sales Rep Selection: Enter in a Sales Rep, a Range of Sales Reps, or All Sales Reps as shown above.

Category Selection: Enter in a Category, a Range of Categories, or All Categories as shown above.

If you click the buttons that go along with the above options it will allow you to choose non consecutive choices.

Rank Order: Choose from Ascending or Descending

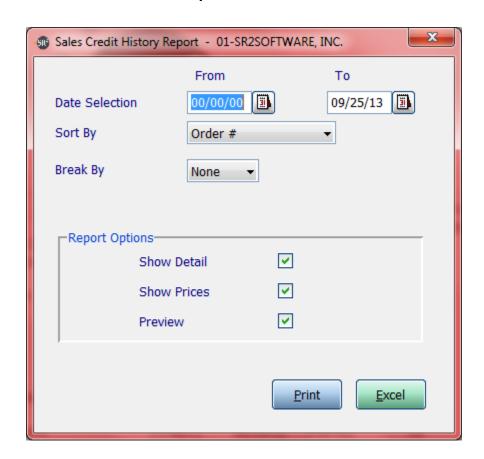
Rank By: Choose from GP%, GP\$ or Order ID

Cost Selection: What price do you want displayed in the cost column. Choices are: Average, Market, or Last.

Include Restricted Items: Check this box if you would like to include restricted items in the report and totals

ORDERGPRPT 1-800-214-		SOFTWARE, INC. Orders GP Report		02/11/13 Page: 1
	For: 00/00/00 - 02/11/13 Sales Rep.: - zzz Customer: - Categories: - zzzz	ZZZZZZZZZZ		
Order ID	Customer Name	Qty BU's	\$ Sales	GP \$ GP %
5223 5222 5231 1684 5228 5027 5166		633.13 7.75 245.00 53.00 328.00 375.00 80.00	- 63.27- - 1,732.35- 761.97 2,215.94 1,347.75	25.81- 40.79 476.00- 27.48 184.35 24.19 436.80 19.71
** Report	Totals **	1,216.38	8,528.86	5,914.26 69.34

Sales Credit Reason History



Date Selection: Dates you want for open orders

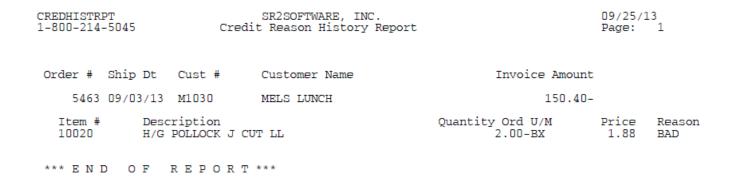
Sort By: Specify the sort order of the report. Choose from Order #, Customer, Credit Reason or Ship Date

Break By: Choose from Page (will break the page based on the Sort By option), Line (will add double spacing based on the Sort By option), None (No page breaks)

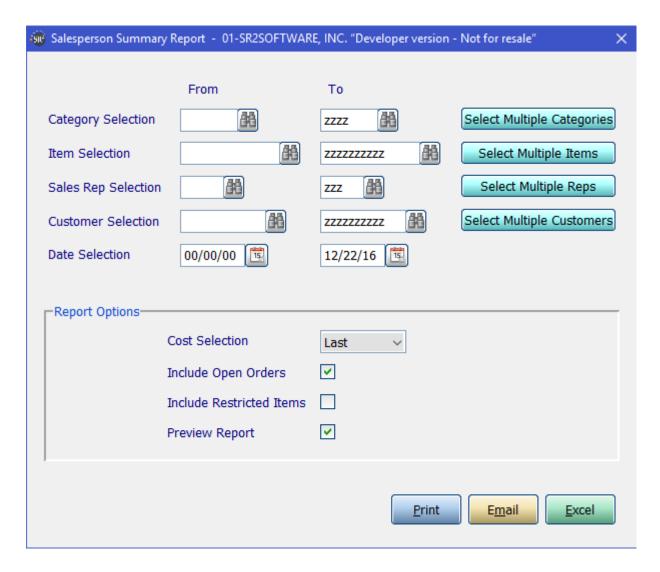
Show Detail: Check this box if you would like the report to display the item number, the description of the item, quantity ordered, and Unit of Measure.

Show Prices: Check this box if you would like the report to print prices

Preview: Check this box if you would like this report to display on the screen



Salesperson Summary Report



Category Selection: Enter in a Category, a Range of Categories, or All Categories.

Item Selection: Enter in an Item, a Range of Items, or All Items.

Sales Rep Selection: Enter in a Sales Rep, a Range of Sales Reps, or All Sales Reps.

Customer Selection: Enter in a Customer, a Range of Customers, or All Customers.

If you click the buttons that go along with the above options it will allow you to choose non consecutive choices.

Date Selection: Enter in a Date or a Range of Dates as shown above.

Cost Selection: What price do you want displayed in the cost column. Choices are: Average, Market, or Last.

Include Open Orders: Check this box if you would like to include open orders.

Include Restricted Items: Check this box if you would like to include restricted items in the report and totals

Preview Report: Check this box if you would like this report to display on the screen

 RepSumRpt
 SR2SOFTWARE, INC.
 02/14/14

 1-800-214-5045
 Salesperson Summary Report
 Page: 1

For Dates.: 00/00/00 - 02/14/14

Category..: - ZZZZ

Rep ID Salesperson Name	\$ Sales	\$ Cost	Qty BU's	\$'s/ LB
S01 Jose Cuervo S02 Ron Cardosa S05 Joyce Smith S06 Samuel Jones S07 Bill DeNiro S09 Missy McCulloch	102,513.01 34,080.62 80,730.81 21,281.63 16,605.94 52,620.25	76,859.15 25,693.55 61,390.25 15,071.30 14,901.83 30,794.26	11,763.15 3,965.84 8,020.25 2,291.51 1,748.15 4,433.23	2.1800 2.1100 2.4100 2.7100 0.9700 4.9200
** Report Totals **	307,832.26	224,710.34	32,222.13	2.5800

Short Ship Report



Ship Date: Specify the date you wish to run the short ship report for.

ShortShpRpt SR2SOFTWAI 1-800-214-5045 Short Ship			10/30/14 Page: 1			
For Ship Date: 10	0/30/14					
Customer Name	Item #	Description	Qty Ord	SU	Qty Ship	
A-1 PIZZA (N)-A1000 A-1 PIZZA (N)-A1000 56 TROOP COMMAND	10025 10569 SEEDS	LOBSTER MEAT BKN CAPT DAN SHRIMP 16/20 P/D RAW T/ON ORGANIC VARIETY SEEDS	2.00 3.00 16.00	CS CS BG	1.00 2.00 14.00	
*** " N D O U D D D O	D T ***					